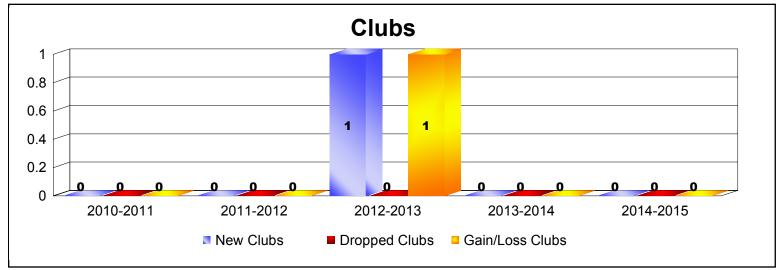
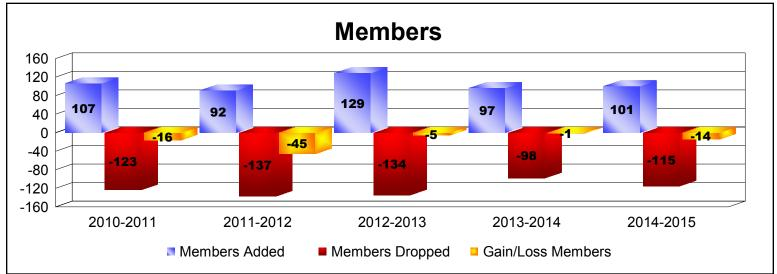
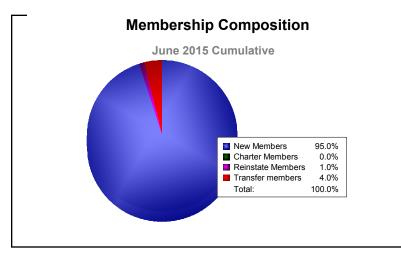
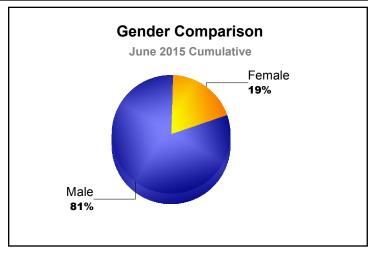
District 9 NE As of June 2015 Cumulative

Year	New Clubs	Dropped Clubs	Gain/ Loss Clubs	New Members	Charter Members	Reinstate Members	Transfer Members	Total Member Added	Total Members Dropped	Gain/ Loss Members
2010-2011	0	0	0	97	0	4	6	107	-123	-16
2011-2012	0	0	0	84	0	3	5	92	-137	-45
2012-2013	1	0	1	91	32	5	1	129	-134	-5
2013-2014	0	0	0	90	2	3	2	97	-98	-1
2014-2015	0	0	0	96	0	1	4	101	-115	-14
Average	0	0	0	92	7	3	4	105	-121	-16









MBR0065 Page 1 of 1 7/23/2015 9:10:37AM